





DOM-150C

DOM

WALL MOUNTED EXHAUST FAN







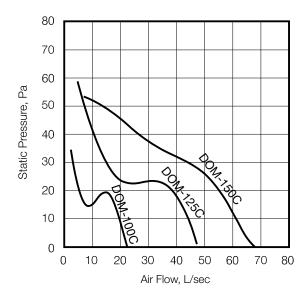
The Dom Series is a range of low cost, high performing and European made extract fans. They are reliable and well suited for domestic applications such as bathrooms, toilets and laundries.

- Made from tough injection moulded plastic.
- Available in the 3 most popular spigot sizes; 100, 125 and 150mm.
- · Low loss, foil backdraft damper and "operating" light included.
- Front grille can be easily removed for cleaning.
- Internal thermal motor cut out protection.
- 230-240V, single-phase, 50Hz supply.

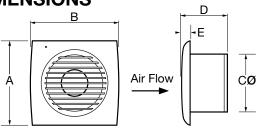
SPECIFICATIONS

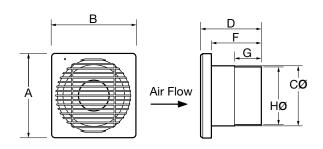
MODEL NO.	M³/H†	L/SEC†	FAN SPEED RPM	AVG. dB(A) @ 3M	WATTS	VOLTS
DOM-100C	85	24	2500	34	14	230-240
DOM-125C	180	50	2500	39	18	230-240
DOM-150C	255	71	2200	40	23	230-240

† Air flow without duct and fittings









MODEL NO.	DUCT SIZE	Α	В	С	D	E	F	G	н			
DOM-100C	100	158	168	99	82	20	-	-	-			
DOM-125C	125	180	190	118	102	26	-	-	-			
DOM-150C	150	200	200	152	129	-	104	51	148			
	All dimensions in mm											